# Effect of alloe vera (*Alloe vera*) and crown of god fruit (*Phaleria macrocarpa*) on sensory, chemical, and microbiological attributes of Indian mackerel (*Restrelliger neglectus*) during ice storage

<sup>1</sup>Tri Winarni, A., <sup>1</sup>Eko, S., <sup>2</sup>Ismail M.A. and <sup>2</sup>Mohammad Shafiur, R.

 <sup>1</sup>Laboratory of Fisheries Processing Technology, Department of Fisheries, Faculty of Fisheries and Marine Science, Diponegoro University, Jl. Prof.Soedarto, SH Tembalang campus, Semarang 50275 - Indonesia
<sup>2</sup>Department of Food and Nutrition, College of Agricultural and Marine Sciences, Sultan Qaboos University, P. O. Box 34, Al-Khod 123 - Oman

**Abstract**: The effects of Aloe vera (*Aloe vera*) and crown of god fruit (*Phaleria macrocarpa*) on the sensorial, chemical, and microbiological attributes stability of Indian mackerel (*Rastrelliger neglectus*) during chilled storage for 12 days were studied. Treatment with blended 20% blended *Aloe vera* reduced the deterioration rate of the sensorial attributes, but treatment with 1% dried powder from crown of god fruit produced brownish color. Moreover, these treatments reduced total plate count (TPC) and total volatile bases nitrogen (TVBN) during the 12-day storage. This study showed that treaments with *Aloe vera* and crown of god fruit can prolong the shelf-life of Indian mackerel by four days during chilled storage.

Keywords: Indian mackerel, chilled, storage, total plate count, total volatile bases nitrogen

#### Introduction

Quality of fish depends on its catching methods and post-harvest handling. Chilling is usually considered as the most effective method for keeping fish quality (Opara *et al.*, 2007). Alternatively, ice is used to lower the temperature of fish and it is considered as one of the effective methods for preserving fish. Currently, fishermen in the developing countries are facing difficulty in using ice due to the increase of its price since energy cost is increasing. Consequently, they are trying to find simple, cheap, and effective methods to maintain fish quality.

Handling of fish at low temperatures such as freezing (Fagan et al., 2003; Fagan et al., 2004), using ice (Hernandéz et al., 2009), chilling (Gould, 1996; Siskos et al., 2007; Chen et al., 2007) and using slurry ice (Rodríguez et al., 2004a; Losada et al., 2005; Múgica et al., 2008) were reported. Moreover, to extend the shelf-life of fish at low temperature, chemical preservatives such as chlorotetracycline, sodium chloride, ellagic acid, L-ascorbic acids, and chlorine dioxide (ClO<sub>2</sub>) have been used (Farag et al., 1986; Shin et al., 2004; Zambuchini et al., 2008). Furthermore, some natural preservatives such as liquid smoke from coconut shell, seaweeds extract of Gracillaria sp, Parinarium glaberimum HASSK, cashew powder and red galangal, thyme powder; plant extract and tea polyphenols have also been used (Moniharapon et al., 1993; Agustini et al., 2003; Agustini et al., 2007; Swastawati et al., 2008; Fan et al., 2008; Attauchi and Saloua, 2009; Quitral et al., 2009). Natural compounds are used as preservatives to obtain 'green label' product and secure food safety (Roller, 1995; Devlieghere et al., 2004). In this respect, natural compounds extracted from different fruits showed wide spectrums of antibacterial activity (Ordogh et al., 2010; Jadhav et al., 2010; Kahriman et al., 2010; Razavi and Ebrahimi, 2010; Ibrahim et al., 2010; Basile et al., 2010). Plants and fruits exhibit a broad range of biological activities including antibacterial (Goun et al., 2003; Matu, and Staden, 2003; Das et al., 2011), anti inflamatory (Matu and Staden, 2003), antifungal (Goun et al., 2003; Rodríguez et al., 2005; Das et al., 2011) antioxidant activities (Choi and Hwang, 2005; Patthamakanokporn et al., 2008; Andarwulan et al., 2010).

Aloe vera is one of the natural substances that contains antibacterial (Lorenzetti et al., 2006), anti-inflammatory (Langed et al., 1964), anti viral (Hamman, 2008), antioxidant (Hamman, 2008), and antifungal (Rodríguez et al., 2005; Saks and Golan, 1994; Joseph and Raj, 2010) substances. Thus, it could be used to reduce fish microbial spoilage. Moreover, crown of god fruits (Phaleria macrocarpa) also contains some natural active compounds, which can function as antibacterial substances. The potential of using natural preservatives has not been fully exploited (Roller, 1995). Therefore, The aims of this study were to optimize the conditions of using Aloe vera and crown of god fruits as preservatives and study their effects on the sensorial, chemical, and microbiological attributes stability of Indian

Mackerel (*Rastrelliger neglectus*) during ice storage for 12 days.

#### **Materials and Methods**

#### Fish

Indian mackerel were caught from the northern coast of central Java Sea. 24 kg of fresh fish samples were selected randomly and evaluated for its freshness based on Indonesian National Standard Number SNI-01-2719.2006 (NSB, 2006). The fresh fish were kept in ice and immediately transported to the laboratory within 1 hour. Fish samples from each treatment were taken for subsequent analysis during 0, 3, 6, 9 and 12 days, as well as for control treatment.

#### Aloe vera and crown of god fruits

Aloe vera was harvested in Semarang, Indonesia and crown of god fruit were harvested in Klaten, Indonesia. Crown of god fruit was brought to Semarang without any treatment as fresh fruit. Both natural substances were taken to laboratory for subsequent preparation.

#### Aloe vera and crown of god fruits preparation

Due to practical methodology in natural substances preparation, *Aloe vera* and crown of god fruit were prepared in different method. *Aloe vera*, (2.4 kg) and crown of god, (1kg) were washed and cut into pieces followed by draining of water. Crown of god was dried under sunlight at average temperature of  $33 \pm 2^{\circ}$ C for three days and then ground it into powder (from 1000 g fresh crown of god fruit produced 250 gr powder). Fresh *Aloe vera* were blended to make a thick solution. The fresh *Aloe vera* concentration was used based on samples weight (w/w) of 2.4 kg of *Aloe vera* flesh/12 kg fish sample, and crown of god were used based on solution (w/v) of 50 g crown of god powder/ 5 L distilled water.

# Optimization the conditions of using Aloe vera and crown of god fruits in Indian mackerel

Initial studies were conducted to obtain the most effective treatments of each natural substances on the sensory and microbial attributes of Indian mackerel. Aloe vera was used at 16, 18, and 20 g Aloe vera flesh/100 g fish sample, whereas crown of god was used at 0.5, 1, and 1.5 g crown of god fruit powder/100 ml distilled water. The Indian mackerel fish were soaked for 2 hours in solution containing the natural substance, fish were drained and stored in styrofoam box with ratio of ice:fish of 1:1 for 7 days in a chilled storage (4°C). During this storage, the sensory and microbiological attributes of Indian mackerel were determined. Sensory analysis of the fish was conducted daily, whereas Total Plate Count (TPC) was conducted at the initial day (0 day) and final days (day 7) of storage. The best concentration of natural substances was determined based on sensory and microbiological characteristics of fish.

# Storage study with Aloe vera and crown of god fruits treatments

The Aloe vera and crown of god fruits solutions were prepared and fish samples were soaked at the best concentrations obtained from the first stage experiments (Tables 1 and 2). Fresh Indian mackerel were treated using the following treatments as: (i) icefish ratio as 1:1 without natural substance treatment (T0), (ii) ratio as 1:1 (T1); 1:3 (T2) and 1:5 (T3) treating with solution containing natural substances. The samples were soaked for 2 hours in solution, drained and placed in ice in styrofoam box for 12 days. Ice was replaced after every 8 hours. Sensory evaluation of the samples was conducted everyday by ten panel members whereas, total bacterial count TPC and TVB-N (Total Volatile Base Nitrogen) were carried out in 3 days interval of 0, 3, 6, 9 and 12 days of storage.

**Table 1.** Changes in sensory and total bacteria (cfu g<sup>-1</sup>) of Indian mackerel fish (*Rastrelliger neglectus*) with crown of god fruit treatment during storage in order to get optimum concentration.

	<u> </u>			<u> </u>	0		1				
Concentration (%)	Sensory (days)								TPC (CFU/g)		
	0	1	2	3	4	5	6	7	0	7	
0	8.78	8.04	6.99	6.81	6.00	5.69	4.85	3.99	2.5 x 10 <sup>3</sup>	4.7 x 10 <sup>6</sup>	
0.5	8.78	8.23	7.48	7.20	6.70	6.50	5.48	4.33	3.8 x 10 <sup>2</sup>	5.7 x 10 <sup>5</sup>	
1	8.78	8.18	7.75	7.48	7.23	6.84	5.93	5.10	2.5 x 10 <sup>2</sup>	3.6 x 10 <sup>3</sup>	
1.5	8.78	8.24	7.67	7.38	7.09	6.63	5.83	4.98	3.1 x 10 <sup>2</sup>	$3.9 \ge 10^3$	

**Table 2.** Changes in sensory and total bacteria (cfu g<sup>-1</sup>) of Indian mackerel fish (*Rastrelliger neglectus*) with aloe vera treatment during storage in order to get optimum concentration

Concentration (%)		Sensory (days)							TPC (CFU/g)		
	0	1	2	3	4	5	6	7	0	7	
0	8.78	7.92	6.67	6.33	5.83	5.62	4.79	4.01	3.1 x 10 <sup>3</sup>	6.8 x 10 <sup>6</sup>	
16	8.78	8.03	7.23	6.93	6.73	6.28	5.60	4.23	4.2 x 10 <sup>3</sup>	7.8 x 10 <sup>5</sup>	
18	8.78	8.20	7.50	7.01	6.92	6.63	5.83	4.69	5.8 x 10 <sup>2</sup>	3.8 x 10 <sup>4</sup>	
20	8.79	8.35	7.59	7.41	6.98	6.72	6.30	4.87	4.3 x 10 <sup>2</sup>	3.2 x 10 <sup>4</sup>	

## Sensory analysis

Overall sensory quality of fish was assessed on a nine point scale based on the changes in eye, gill, appearances, belly integrity, odour, texture and slime by using the Indonesian National Standard 2006 Number 01-2346-2006 freshness grading scheme of raw fish (INSB, 2006). The assessment was conducted using a 1 to 9 scale; 1 for extremely poor, The organoleptic, 2 for very poor, 3 for poor, 4 for fair, 5 for very fair, 6 for very fair to good, 7 for good, 8 for very good, and 9 for extremely good. Ten trained sensory panelists from Diponegoro University participated in the sensory analysis. The assessment was conducted at Laboratory of Fisheries Processing Technology, Department of Fisheries, Faculty of Fisheries and Marine Science, Diponegoro University.

### Determination of total volatile bases nitrogen

Total volatile base nitrogen (TVB-N) content was determined using Conway micro-diffusion method Indonesian National Standard SNI 01-4495-1998 (NSB, 1998) and was expressed as mg/100 g samples according to the following formula :

TVBN (mg/100 g sample) = ((titre sample - titre blank) x N HCl x 14. 007 x 2 x 100) / sample weight.

### Total Plate Count Analysis

Total Plate Count was determined by the method of Indonesian National Standard number SNI -01-2332.3-2006 (NSB, 2006). Fish muscles were cut into very small pieces using sterile knife and forceps then minced. Minced fish of 20 g and Butterfield's phosphate buffered BFB (Merck Group, Frankfurter, Dramstatdt, Germany) solution 180 ml were mixed and blended it in a laboratory stomacher 400 (Seward Medical London UK) for 2 min. After serial dilutions, 1 ml was plated in plate count agar (Merck Group, Frankfurter, Dramstatdt, Germany) and the plates were incubated aerobically at 35°C(±1) for 24 hours.

## Experimental design

This research was experimental laboratory by comparing one or more group subject to treatment with one or more group without treatment. Experimental design used was Completely randomized design with split plot in time. Each treatment was replicated two times. The main plot was the different ratio of fish and ice and the sub plot was the length of storage time.

## Statistical analysis

Data analysis was performed by statistical package SPSS 14.0 software (IBM Company, Chicago, Illinois USA). The effects of Aloe vera and crown of god fruits solutions on TVB-N and microbiological properties of the samples were determined by one-way Analysis of Variance (ANOVA) at the significance level of 0.05. Sensory data was analyzed using statistics nonparametric of Friedman test (Steel and Torrie, 1991).

### **Results and Discussion**

# *Effective treatments of* Aloe vera *and crown of god fruits*

In the initial stage of this study, Indian mackerel was treated with different concentrations of natural substances which resulted in wide variations in sensory and TPC value (Tables 1 and 2.) Different concentration of natural substances gave different effect to both sensory and TPC value. Aloe vera at 0.5% and crown of god fruit at 16% gave little effect on both parameters. The optimum concentration of Aloe vera and crown of god fruit treatments used were 1% and 20%, respectively based on the changes in sensory score and TPC. This concentration of the natural substances were used for the subsequent study.

# Storage study with Aloe vera and crown of god fruits treatments

#### Sensory changes

Sensory analysis of all treatments were assessed during 12 days of storage are shown in Figure 1. Fresh Indian mackerel exhibited shiny appearance, bright eyes, reddish gill, seaweedy odor and very firm texture. Changes in sensorial properties varied among treatments, but as the storage time increased, all sensory attributes decreased. The fastest decreasing rate of sensory attribute was observed in the untreated samples followed by treated samples with 1% crown of god fruit. Whilst the least decrease in sensory attribute was observed in the samples treated by 20% *Aloe vera* and ice ratio (1:1), and its sensory attributes remained at the highest score.

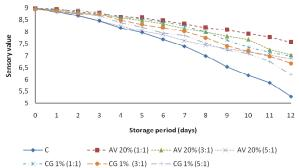


Figure 1. Changes in Sensory of Indian Mackerel (*Rastrelliger neglectus*) during storage.

Control treatment fish were rejected by the panelists at 8<sup>th</sup> day of storage. In contrast, none of treated Indian mackerel were rejected by the panelist until at 11<sup>th</sup> day of storage. These results indicated that treatment with Aloe vera and crown of god fruits provided preservative effects and stabilized the sensorial properties of Indian mackerel, however, this stability varied among type of fruits. Treating fish with crown of god fruit treatment made fish-eye more opaque. This treatment not only influenced eyes but also the gills and the appearance of the fish which became more brownish due to tannin content of this fruit. In contrast, *Aloe vera* had no effect on fish appearance.

Treatment with 20% Aloe vera was considered as the most effective treatment. At the end of storage time (12 days), fish treated at such concentration were not rejected by the panelist because sensory value of sample was higher than the Indonesian National Standard No. 01-2346-2006 for raw fish. This effect was possibly due to the complex substances of Aloe vera such as aloin which has anti bacterial (Reynold and Dweck, 1999), antifungal and antiinflammatory activities (Das et.al., 2011), carboxypeptidase that inactivates bradykinin and salicylate that inhibits thromboxane formation (Klein and Neal, 2008). Results of the Friedman non-parametric test confirmed that from 3<sup>th</sup> day of storage until the end of storage there was significant difference on sensory attribute between the samples treated by different natural substances and the different fish and ice ratio during storage time.

#### Total Volatil Base Nitrogen (TVB-N) changes

Results of TVB-N changes during storage time are showed on Figure 2. All of fish treatments exhibited an initial TVB-N content below 10 mg/100 g. Whereas, during storage period, TVB-N content progessively increased but the rate of the TVB-N change varied on samples and it did not exceed the limit of acceptability (30-35 mg N%) for ice stored cold-water fish (Ozogul, 2010). Total volatile nitrogen base on untreated Indian mackerel was significantly increased (P <0.05). Ocaño-Higuera, *et al.* (2009) reported that TVB-N and TMA-N on Cazon fish stored on ice (0°C) significantly increased (p < 0.05).




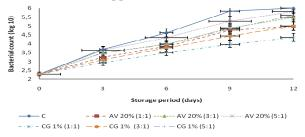
Figure 2. Changes in TVB-N contents of Indian Mackere (*Rastrelliger neglectus*) with treatment

Duringfishdeteroriationbacterial growth increases and produces vapour gasses such as ammonia. Furthemore, the increasing of TVB-N concentration is caused by proteolitic enzym that change substance to carbocsilate acid, sulfid acid, ammonia and the other compounds (Botta, 1995). In marine fish, the rate of increase in TVB-N concentration varies considerably from spesies to spesies (Huss, 1988). Based on the result a wide variations of TVB-N concentration on fish samples are caused by ratio between fish and ice treatment; and antimicrobial effect resulted from different natural substances.

In contrast, TVB-N slowly increased in the treated fish during the storage which could show the effect of *Aloe vera* and crown of god fruits on the TVB-N increasing rate. Attouchi and Sadok (2009) reported that thyme powder addition on sea bream fish significantly reduced the level of TVBN. The result of one-way ANOVA confirmed that there was significantly difference (p < 0.05) between different treatment of natural substances and storage time. It also been observed in this study that the changes in TVB-N concentration is almost in line to total plate count resulted from the samples.

#### *Microbiological changes*

The bacterial changes in Indian mackerel can be seen in Figure. 3. The initial TPC was different from one fish treatment to the others. TPC can be used an one indicator representing bacteria. TPC is not the measure of the 'total' bacterial population, only a measure of the fraction of the microflora that is able to produce colonies under the conditions of the growth medium and the incubation (Lyhs, 2009). Total bacteria on untreated Indian mackerel significantly (p<0.05) increased during storage and it reached 6 log cfu g<sup>-1</sup> at the end of storage. Tzikas et al. (2007), reported that microflora on Mediteranian mackerel and blue jack mackerel which were stored in ice at 10 days was  $< 6 \log 10$  cfu g<sup>-1</sup>. Also, Ozyrut et al. (2009) reported that microbiological content on goldband goatfish exceeded 7 log cfu g<sup>-1</sup> after 8 days, and 11 days for red mullet. The bacteria that grow on fish during ice storage are Shewanella putrefaciens and Pseudomonas spp. (Gram and Hans, 1996).



**Figure 3.** Changes in total bacterial population (CFU g<sup>-1</sup>) of Indian Mackerel (*Rastrelliger neglectus*)

In treated Indian mackerel, the samples which were treated with 1.5% crown of god fruit showed the lowest rate of bacterial increasing. In contrast, treatment with 20% Aloe vera did not affect on bacterial growth. The results indicated that different of microbiological growth were affected by different treatments of natural substances. Crown of god fruit contains flavonoid, tannin, and polyphenol compound. These compounds were shown antimicrobial activity against Escherichia coli, Bacillus substilis, Pseudomonas aeruginosa and Bacillus cereus (Rusmiarti et al. (2006); Wirahardja et al. (2006). In addition, Aloe vera contains aloesin, 8-C-glucosyl-7-O-methyl-(S)-aloesol, neoaloesin A, 8-O-methyl-7-hydroxyaloin A and B, 10-hydroxyaloin A, isoaloeresin D, aloin A and B, aloeresin E and aloeemodin from A. barbadensis: and aloenin, aloenin B, 10-hydroxyaloin A, aloin A and B, and aloe-emodin from A. arborescens (Park et al., 1998). Aloe vera gel has antibacterial activity againts Staphylococcus aureus, E. coli, Flavobacterium-rignese, Trichophyton mentagrophytes and Aloe vera leaf is able to against on Pseudomonas aeruginosa and Candida albicans (Agarry et al., 2005) The difference chemical compounds of Aloe vera and crown of god fruits caused different rate of fish deterioration due to microbial activity. The principle of antimicrobial is disrupts the barrier properties of the outer membrane of gram-negative bacteria. The mechanism of action appears to derive in part from the ionic interaction between the cationic groups of the natural substances molecules and the anionic groups of the microbial cell membrane, which can rupture the cell membrane.

At the end of storage, TPC reached at a value below 5 x 10<sup>5</sup> cfu g<sup>-1</sup> in samples treated with 1% crown god whereas, at the same time in samples treated by 20% *Aloe vera* TPC reached a value more than 5 x 10<sup>5</sup> cfu g<sup>-1</sup>, indicating spoilage and possible rejection. Some studies showed that TPC on milk fish that used cashew and red galanga were below 5 x 10<sup>5</sup> cfu g<sup>-1</sup> at the end of storage time (12 days) and there was significant effect on different ice:fish ratio on TPC. (Agustini *et al.*, 2007). Results of the oneway ANOVA of TPC were significantly difference (P<0.01) between treatment of natural substances and ice:fish ratio and time storage.

# Conclusion

Changes in the chemical, sensorial and microbiological attributes of treated Indian mackerel varied among concentrations and type of fruits. 20% *Aloe vera* and 1.5% crown of god fruits treatments were found to be the best treatments to reduce changes

in sensorial and microbial attributes respectively during storage. In addition, the best effectiveness of these fruits was found at 1:1 ice and fish ratio.

# Acknowledgements

This work was supported by competitive grant research project No.: 321/SP2H/PP/DP2M/III/2008 from the Directorate General of Higher Education, Indonesian Ministry of National Education Affair. The authors would like to thank Muhammad Zulva Zein and Aris Santoso for their helping during experiment.

# References

- Agarry O.O., Olaleye M.T. and Bello-Michael, C.O. 2005. Comparative antimicrobial activities of *Aloe vera* gel and leaf. African Journal of Biotechnology 4 (12): 1413-1414.
- Agustini, T. W., Dewi, E. N. Sumardianto, Susanto, E. Prayitno, H. S. and Wiwit, F. 2007. Study on utilization on fresh milk fish handling. Indonesian Journal of Fisheries Science and Technology 2 (1): 123–133.
- Agustini, T.W., Sudibjono and Nur A. 2003. The use of different concentration of seaweed extract for preserving white shrimp (*P. marguiensis*) during Storage In Proceeding of The 5th JSPS International Seminar Marine Product Processing Technology. P. 54-57. Bogor: JSPS.
- Andarwulan, N., Batari, R., Sandrasari, D. A., Bolling, B. and Wijaya, H. 2010. Flavonoid content and antioxidant activity of vegetables from Indonesia. Food Chemistry 121(4): 1231-1235.
- Attouchi, M. and Sadok, S. 2009. The effect of powdered thyme sprinkling on quality changes of wild and farmed gilthead sea bream fillets stored in ice. Food Chemistry 119: 1527-1534.
- Basile, A., Conte, B., Rigano, D., Senatore, F. and Sorbo, S. 2010. Antibacterial and antifungal properties of acetonic extract offeijoasellowiana fruits and its effect on *helicobacter pylori* growth. Journal of Medicinal Food 13 (1): 189-195.
- Chen, Y. C., Nguyen, J., Semmens, K., Beamer, S. and Jaczynski J. 2007. Physicochemical changes in  $\omega$  3-enhanced farmed rainbow trout *(Oncorhynchus mykiss)* muscle during refrigerated storage. Food Chemistry 104: 1143-1152.
- Choi, E. M. and Hwang. J. K. 2005. Screening of Indonesian medicinal plants for inhibitor activity on nitric oxide production of RAW264.7 cells and antioxidant activity. Fitoterapia 76 (2): 194-203.
- Das, S., Biswajit M., Kamaldeep G. Md. Saquib A., Abhay K.S., Mou S., Sujata S., Immaculata X., Krishna D., Tej P.S. and Sharmistha D.. 2011. Isolation and characterization of novel protein with anti-fungal and anti-inflammatory properties from *Aloe vera* leaf gel. International Journal of Biological Macromolecules

48 (1): 38-43.

- Devlieghere, F., Vermeiren, L. and Debevere, J. 2004. New preservation technologies: possibilities and limitations. International Dairy Journal 14: 273-285.
- Fagan, J.D., Gormley, T. R. and Mhuircheartaigh, M.U. 2003. Effect of freeze-chilling, in comparison with fresh, schilling and freezing, on some quality parameters of raw whiting, mackerel and salmon portions. Lebensmittel-Wissenschaft und-Technologie 36: 647-655.
- Fagan, J.D., Gormley, T. Ronan, and Mhuircheartaigh, M.U. 2004. Effect of modified atmosphere packaging with freeze-chilling on some quality parameters of raw whiting, mackerel and salmon portions. Innovative Food Science & Emerging Technologies 5: 205-214.
- Fan, W., Chi, Y. and Zhang, S. 2008. The use of a tea polyphenol dip to extend the shelf life of silver carp (*Hypophthalmicthys molitrix*) during storage in ice. Food Chemistry 108: 148-153.
- Goun, E., Cunningham, G., Chu, D., Nguyen, C., and D. Miles. 2003. Antibacterial and antifungal activity of Indonesian ethnomedical plants. Fitoterapia 74: (6): 592-596
- Grahame, W. G. 1996. Methods for preservation and extension of shelf life. International Journal of Food Microbiology 33: 51-64.
- Gram, L. and Hans, H. H. 1996. Microbiological spoilage of fish and fish products. International Journal of Food Microbiology 33: 121-137.
- Hamman, J. H. 2008. Composition and applications of Aloe vera Leaf Gel. Molecules 13: 1599-1616
- Hernández, M. D., López, M. B., Álvarez, A., Ferrandini, E., García, B. and Garrido, M.D. 2009. Sensory, physical, chemical, and microbiological changes in aquacultured meager (*Argyrosomus regius*) fillets during ice storage. Food Chemistry 114: 237-345.
- Huss, H.H. 1988. Fresh Fish: Quality and Quality Changes. Rome: FAO.
- Ibrahim, H., Oyi, R.A., Ehinmidu, J.O., Musa, K.Y. and Bright, N.T. 2010. Antimicrobial activity of the water extracts of the leaves and fruits of *Carissa edulisVahl* (*Apocynaceae*). Journal of Medicinal Research 4 (11): 1028-1032.
- Jadhav, D. Y., Sahoo, A. K., Ghosh, J. S., Ranveer, R. C. and Mali, A. M. 2010. Phytochemical detection and *in vitro* evaluation of tamarind fruit pulp for potential antimicrobialactivity. International Journal of Tropical Medicine 5 (3): 68-72.
- Joseph, B. and Raj, S.J. 2010. Pharmacognostic and phytochemical properties of *Aloe vera* linn –an overview. International Journal of Pharmaceutical Sciences Review and Research 4 (2): 106-110.
- Kahriman, N., Albay, C. G., Dogan, N., Usta, A., Karaoglu, S. A. and Yayli, N. 2010. Volatile constituents and antimicrobial activities from flower and fruit of *Arbutus unedo* L. Asian Journal of Chemistry 22 (8): 6437-6442.
- Kahriman, N., Albay, C. G., Dogan, N. Usta, A., Karaoglu, S. A., Yayli, N. Langmead, L., Makins R. J. and Rampton, D. S. 2004. Anti-inflammatory effects of

*Aloe vera* gel in human colorectal mucosa *in vitro*. Alimentary Pharmacology and Therapeutics 19: 521-527.

- Klein, A.D. and Neal, S.P. 1988. Aloe vera. Journal of American Academy of Dermatology 18 (4):714-720
- Lorenzetti, L. J., Salisbury, R., Beal, J. L. and Baldwi, J. N. 1964. Bacteriostatic property of *Aloe vera*. Journal of Pharmautical Sciences 53: 1287.
- Losada, V., Piñeiro, C. Barros-Velázquez, J. and Aubourg, S. P. 2005. Inhibition of chemical changes related to freshness loss during storage of horse mackerel (*Trachurus trachurus*) in slurry ice. Food Chemistry 93: 619 – 625.
- Lyhs, U. 2009. Microbiological Methods. In Fisheriy Products: Quality, Safety and Authenticity (Rehbein, H and Oehlenschlager, J – editors). Wiley Blackwell.
- Matu, E. N. and Staden, J. V. 2003. Antibacterial and anti-inflammatory activities of some plants used for medicinal purposes in Kenya. Journal of Ethnopharmacology 87 (1): 35-41.
- Moniharapon, P. S., Soekarto, S. T. and Nitibaskoro. 1993. Parinarium glaberimum HASSK as fresh shrimp preservative. Fisheries Processing Journal 56: 1–9.
- Múgica, B., Barros-Velázquez, J., Miranda, J.M. and Aubourg, S. P. 2008. Evaluation of a slurry ice system for the commercialization of ray (*Raja clavata*): Effects on spoilage mechanisms directly affecting quality loss and shelf-life. LWT - Food Science and Technology 41: 974-981.
- National Standard Beureau (NSB). 1998. Indonesian national standard number TVB-N and TMA determination on fisheries products SNI 01-4495-1998. Jakarta.
- National Standard Beureau (NSB). 2006. Indonesian national standard: fresh fish standard SNI-01-2719.2006. Jakarta.
- Ocaño-Higuera, V. M., Marquez-Ríos, E., Canizales-Dávila, M., Castillo-Yáñez, F. J., Pacheco-Aguilar, R., Lugo-Sánchez, M. E., García-Orozco, K. D. and Graciano-Verdugo, A. Z.. 2009. Postmortem changes in cazon fish muscle stored on ice. Food Chemistry 116: 933-938.
- Opara, L. U., Al-Jufaili, S. M. and Rahman, M. S. 2007. Postharvest handling and preservation of fresh fish and seafood. In: Rahman, M. S. (Eds). Handbook of Food Preservation, p. 151-202. Boca raton: CRC Press.
- Ördögh, L. Galgóczy, L. Krisch, J. Papp, T. and Vágvölgyi, C. 2010. Antioxidant and antimicrobialactivities of fruit juices and pomace extracts against acne-inducing bacteria. ActaBiologica Szegediensis 54 (1): 45-49
- Ozogul, Y. 2010. Methods for freshness quality and deterioration. In Nollet, L. M. L. and Toldrá, F. (Eds). Seafood and seafood products analysis. pp. 189-241. Boca Raton: CRC Press. Taylor & Franciss Group.
- Ozyurt. Gülsün, Kuley, E., Özkütük, S. and Özogul, F. 2009. Sensory, microbiological and chemical assessment of the freshness of red mullet (*Mullus barbatus*) and goldband goatfish (*Upeneus moluccensis*) during storage in ice. Food Chemistry 114: 505-510.

Park. M.K, Park, J. H. Kim, N. Y., Shin, Y. G., Choi, Y. S.

Lee, J. G. Kim, K. H. and Lee, S. K. 1998. Analysis of 13 phenolic compounds in Aloe species by high performance liquid chromatography. Phytochemical Analysis 9 (4): 186-191.

- Patthamakanokporn, O., Puwastien, P., Nitithamyong, A. and Sirichakwal, P.P. 2008. Changes of antioxidant activity and total phenolic compounds during storage of selected fruits. Journal of Food Composition and Analysis 21 (3): 241-248.
- Razavi, S.M. and Ebrahimi, S. N. 2010. Chemical composition, allelopatic and antimicrobial potentials of the essential oil of Zosimaabsinthifolia (Vent.) Link fruits from Iran. Natural Researc Products 24 (12): 1125-1130.
- Rodríguez, D. J. de, Hernández-Castillo, D., Rodríguez-García, R. and Angulo-Sánchez, J. L. 2005. Antifungal activity *in vitro* of *Aloe vera* pulp and liquid fraction against plant pathogenic fungi. Industrial Crops and Products 21 (1): 81-87.
- Rodríguez, Ó., Barros-Velázquez, J., Piñeiro, C., Gallardo, José M. and Aubourg, S. P. 2006. Effects of storage in slurry ice on the microbial, chemical and sensory quality and on the shelf life of farmed turbot (*Psetta* maxima). Food Chemistry 95: 270-278.
- Rodríguez, Ó., Losada, V., Aubourg, Santiago P. and Barros-Velázquez, J. 2004. Enhanced shelf-life of chilled European hake (*Merluccius merluccius*) stored in slurry ice as determined by sensory analysis and assessment of microbiological activity. Food Research International 37: 749-757.
- Rodríguez, D. J. de, Hernández-Castillo, D., Rodríguez-García, R., and Angulo-Sánchez, J. L. 2005. Antifungal activity *in vitro Aloe vera* pulp and liquid fraction against plant pathogenic fungi. Industrial Crops and Products 21: 81-87.
- Roller, S. 1995. The quest for natural antimicrobials as novel means of food preservation: Status report on a European research project. International Biodeterioration and Biodegradation 36: 333-345.
- Rusmiati, D., Wirahardja, T. and Kusumawati, D. 2006. Antibacterial activity of crown of god fruit (*Phaleria macrocarpa-Scheff.Boerl*) to *E. coli* and *Bacillus substilis* by using agar diffusion method. Journal of Indonesian Herbs 107: 60-94 (in Indonesian).
- Saks, Y. and Barkai-Golan, R. 1995. *Aloe vera* gel activity against plant pathogenic fungi. Postharvest Biology and Technology 6: 159 165.
- Siskos, I., Zotos, A., Melidou, S. and Tsikritzi, R. 2007. The effect of liquid smoking of fillets of trout (*Salmo gairdnerii*) on sensory, microbiolohical and chemical changes during chilled storage. Food Chemistry 101: 458 – 464.
- Surendran, P. K., Jose Joseph, A. V., Shenoy, P. A., Perigreen, K., Mahadeva, I. and Gopakumar, K. 1989. Studies of spoilage of commercially important tropical fishes under iced storage. Fisheries Research 7: 1-9.
- Swastawati, F., Milatina, A. and Susanto, E. 2008. Utilization of liquid smoke to reduce microbe colony number of Nile Tilapia on low temperature. In: Indonesian Inland water Bureau (Eds). Proceeding of

International Conference on Indonesian Inland Water. Palembang: Inland water research.

- Tzikas, Z, Ambrosiadis, I., Soultos,, N. and Georgakis, S.P. 2007. Quality assessment of Mediterranean horse mackerel (*Trachurus mediterraneus*) and blue jack mackerel (*Trachurus picturatus*) during storage in ice. Food Control 18: 1172-1179
- Wirahardja, T., Rusmiati, D. and Juita, N. 2006. Anti bacterial activity of crown of good leaf (*Phaleria macrocarpa Scheff, Boerl*) to *Pseudomonas aeruginosa* and *Bacillus cereus* by using agar diffusion method. Journal of Indonesian Herbs 107: 60 – 94 (in indonesian).
- Vázquez, B., Avila, G., Segura, D. and Escalante, B. 1996. Antiinflammatory activity of extracts from\_*Aloe vera* gel. Journal of Ethnopharmacology 55 (1): 69-75.
- Zambuchini, B., Fiorini, D., Verdenelli, M.C., Orpianesi, C. and Ballini,R. 2008. Inhibition of microbiological activity during sole (*Solea solea* L.) chilled storage by applying ellagic and ascorbic acids. Lebensmittel-Wissenschaft and-Technologie/Food Science and Technology 41: 1733-1738.
- Zao, X. Q. and Zhang, Zhi-Qi. 2009. Rapid and sensitive determination of formaldehyde in some beverages and foods by flow-injection fluorimetric analysis. International Journal of Food Science and Technology 44: 216-221.